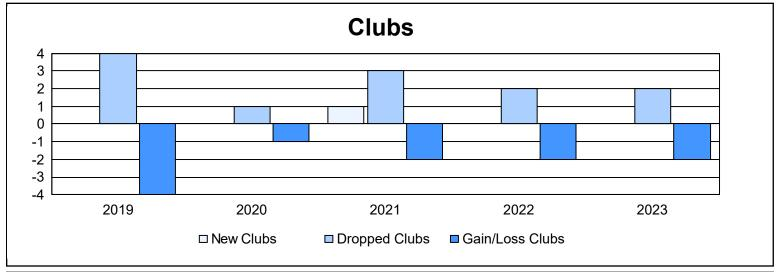
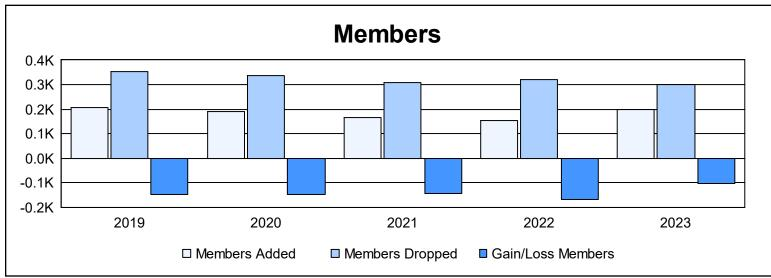
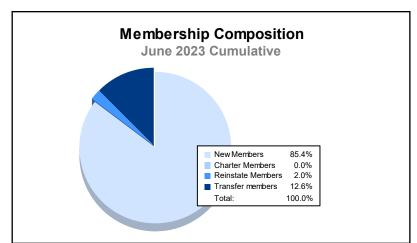
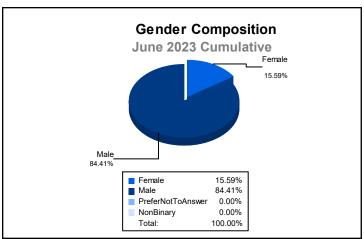
District 336 B As of June 2023 Cumulative

Year	New Clubs	Dropped Clubs	Gain/ Loss Clubs	New Members	Charter Members	Reinstate Members	Transfer Members	Total Member Added	Total Members Dropped	Gain/ Loss Members
2018-2019	0	4	-4	201	0	2	3	206	354	-148
2019-2020	0	1	-1	184	0	3	4	191	337	-146
2020-2021	1	3	-2	132	25	3	5	165	310	-145
2021-2022	0	2	-2	146	1	3	3	153	322	-169
2022-2023	0	2	-2	169	0	4	25	198	299	-101
Average	0	2	-2	166	5	3	8	183	324	-142









MBR0065 Page 2 of 2 9/8/2023 4:12:15PM